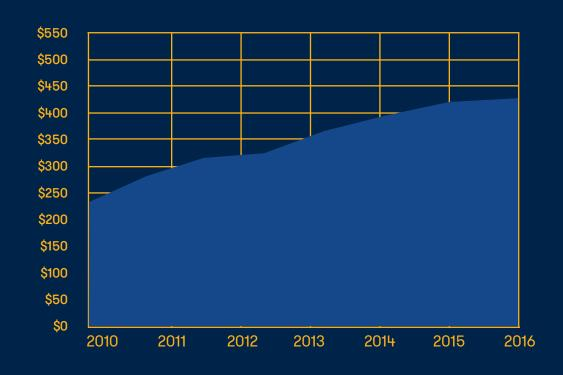




## GROWTH IN TOTAL ASSETS DOLLARS IN MILLIONS



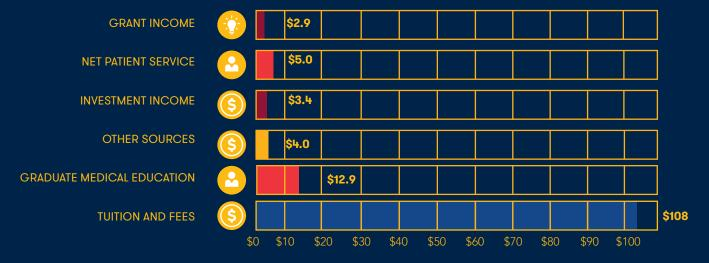




## **SOURCES OF REVENUES FROM OPERATIONS**

**DOLLARS IN MILLIONS** 





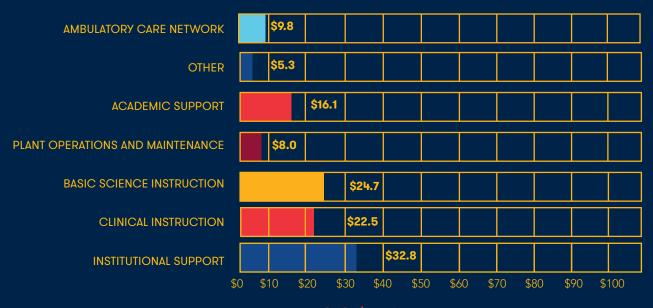
**TOTAL REVENUES: \$136.2 MILLION** 



## **USES OF REVENUES IN OPERATIONS**

**DOLLARS IN MILLIONS** 





**TOTAL EXPENSES: \$119.2** 



## FISCAL YEARS ENDED JUNE 30

DOLLARS IN MILLIONS

2015-2016

Fiscal Years Ended June 30	2012	2013	2014	2015	2016
ASSETS Cash Accounts receivable, net Investments and similar funds Restricted funds Property and equipment, net Other assets	\$ 11.4	\$ 41.3	\$ 35.2	\$ 58.1	\$ 30.1
	5.1	4.7	5.3	5.1	5.0
	224.1	243.4	281.5	281.6	313.1
	10.8	11.1	12.2	12.3	14.1
	63.9	63.6	61.4	60.8	61.9
	4.1	3.2	3.6	4.3	5.7
TOTAL ASSETS LIABILITIES AND NET ASSET LIABILITIES Accounts payable and accrued expenses Accrued malpractice costs Long-term obligations Other liabilities	\$319.4	\$367.3	\$399.2	\$422.2	\$429.9
	\$ 16.8	\$16.5	\$14.8	\$ 15.3	\$15.8
	6.1	6.0	6.2	6.1	5.7
	19.6	18.2	0	0	0
	23.6	25.6	26.2	27.8	29.2
TOTAL LIABILITIES NET ASSETS Unrestricted Temporarily restricted Permanently restricted	\$66.1	\$66.3	\$47.2	\$49.2	<b>\$50.7</b>
	\$227.2	\$271.4	\$317.4	\$337.5	\$347.5
	15.2	18.4	22.4	23.2	17.7
	10.9	11.2	12.2	12.3	14.0
TOTAL NET ASSETS TOTAL LIABILITIES & NET ASSETS	\$253.3	\$301.0	\$352	\$373	\$379.2
	\$319.4	\$367.3	\$399.2	\$422.2	\$429.9

A Financial Report is available upon request. Please write to:
PETER DOULIS, CPA
VICE PRESIDENT FOR FINANCE AND CHIEF FINANCIAL OFFICER
PHILADELPHIA COLLEGE OF OSTEOPATHIC MEDICINE
4190 CITY AVENUE, PHILADELPHIA, PA 19131-1693